

prices

Ondřej Caletka | 16 November 2023 | NCC Sevens

Electricity market dynamics

How to get addicted to lower energy



Previously: Variable price per kWh

Year	Energy + distribution	Electricity tax	Support of renewable sources (ODE)
2021	€ 0,21	€ 0,11	€ 0,04
2022	€ 0,21	€ 0,04	€ 0,04
2023	€ 0,65	€0,18	€0

Ondřej Caletka | NCC Sevens | 16 November 2023 - 320th day of 2023



Total

€ 0,36

€ 0,30

€ 0,84

Let's get more dynamic

- My offer from Vattenfall for 2023:
 - January June: **40 ct/kWh** (price cap) -
 - July: 38 ct/kWh
- Zonneplan (among others) offers dynamic pricing
 - different price every hour

Ondřej Caletka | NCC Sevens | 16 November 2023 - 320th day of 2023



price is determined by day-ahead market price + tax (15.2 ct) + fixed margin (2 ct)

My smart meter is now even smarter 🔗

Installeer nu jouw **Zonneplan Connect**

De Zonneplan Connect verbindt jouw Zonneplan app met de actuele verbruiksinformatie uit jouw slimme meter. Hierdoor worden alle slimme functies in de Zonneplan app mogelijk.

Wat nu te doen?

Plug de Zonneplan Connect in je slimme meter Sluit de Zonneplan Connect aan op de P1-poort van jouw slimme meter.

Wacht tot het groene lampje brandt Brandt het groene lampje op de Zonneplan Connect? Gefeliciteerd! Jouw slimme meter is verbonden met de Zonneplan app. Je hoeft nu niets meer te doen.

Zonneplan Connect in bruikleen

6

Maak je geen gebruik meer van slimme services van Zonneplan? Dan vragen wij je de Zonneplan Connect terug te sturen. In dit geval ontvang je van ons een e-mail met verdere instructies.

zonneplan

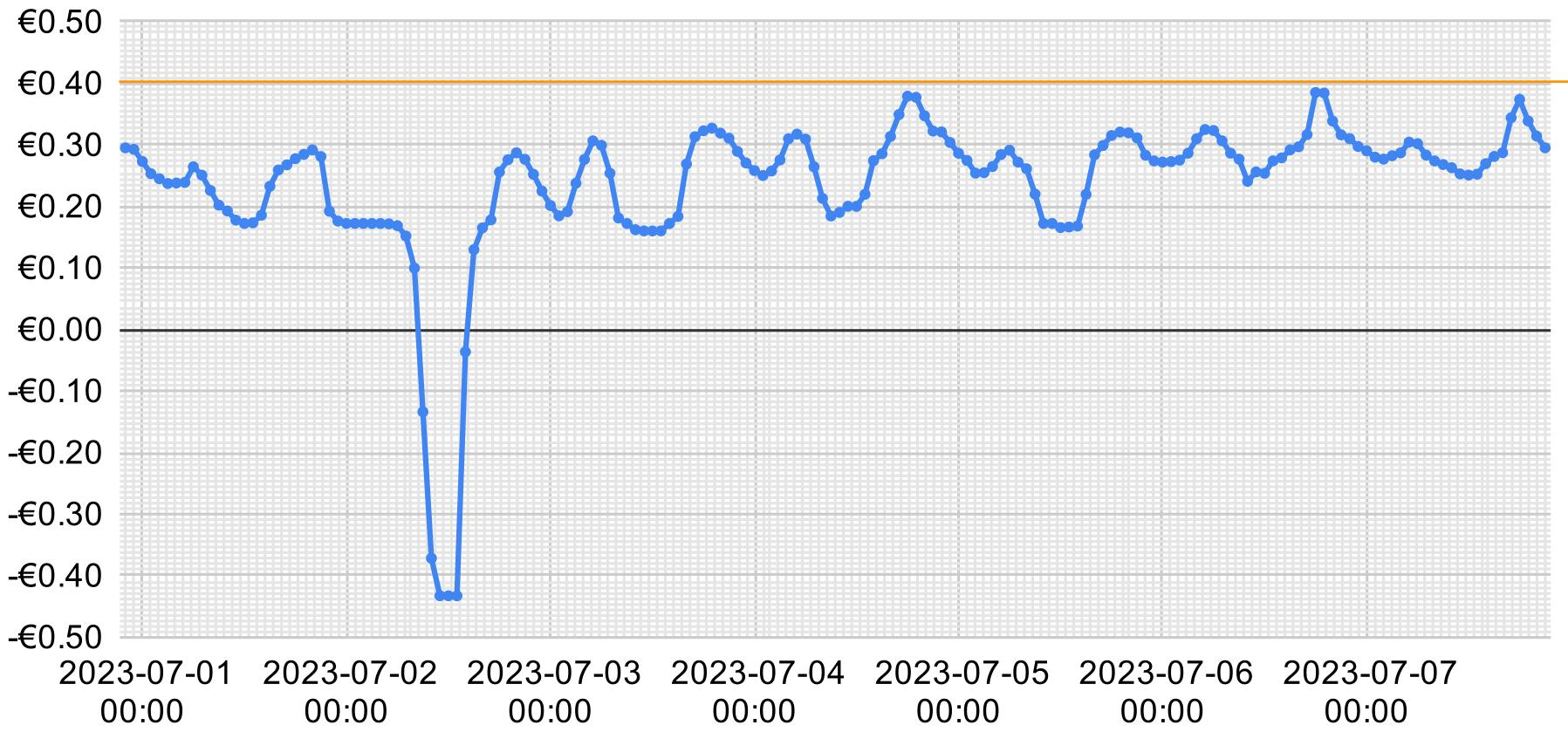
0

Ondřej Caletka | NCC Sevens | 16 November 2023 - 320th day of 2023



- Connects to P1-port
- Contains LTE-M modem
- No user interface, just one LED
- Not used for invoicing
 - Integrated P4-port is used for that
 - But this is real time

A slightly a-typical week End user price per kWh



Ondřej Caletka | NCC Sevens | 16 November 2023 - 320th day of 2023





Date and time (UTC)

Was the change worth it?

Month	Average price per		
January - June	€ 0,40		
July	€ 0,22		
August	€ 0,28		
September	€ 0,28		
October	€ 0,28		

Ondřej Caletka | NCC Sevens | 16 November 2023 - 320th day of 2023



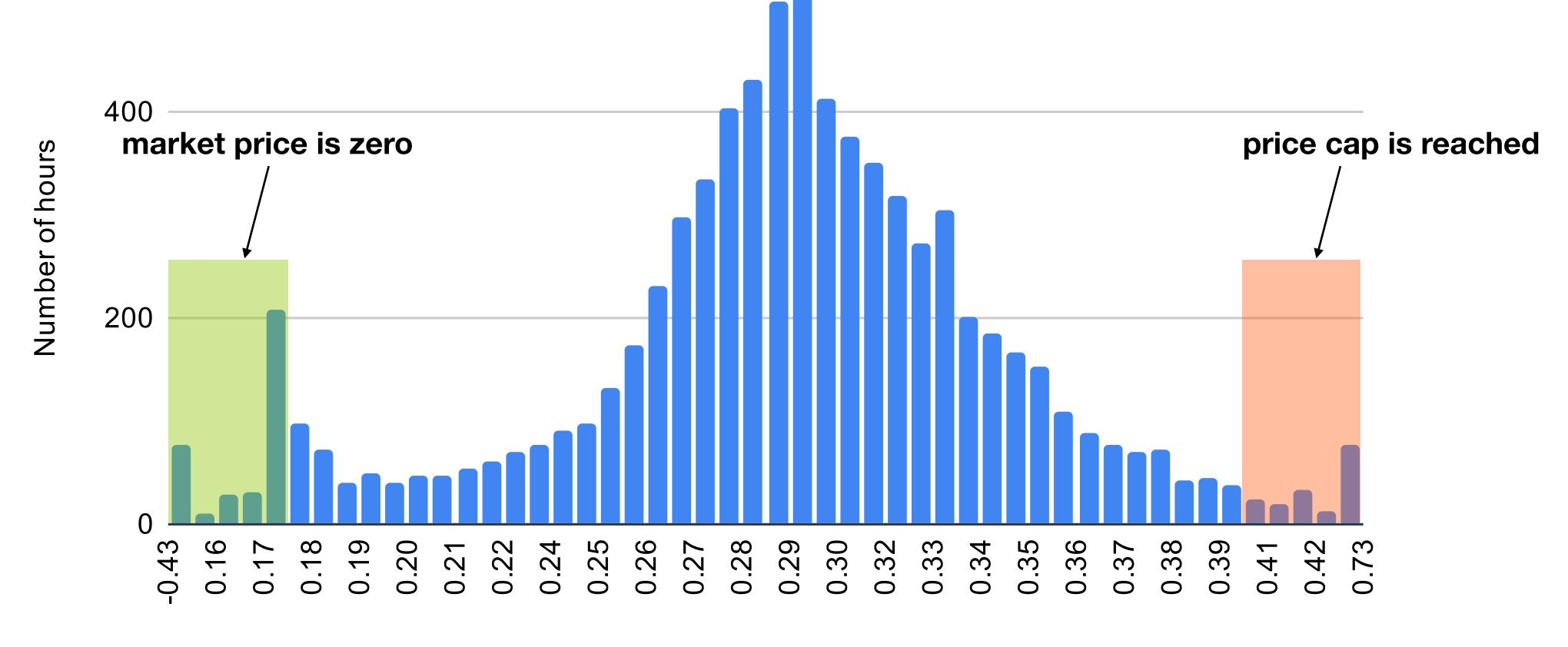
kWh



YES!

End user price histogram

600



Price per kWh

Ondřej Caletka | NCC Sevens | 16 November 2023 - 320th day of 2023





The most expensive hour

11 September 2023 19:00 - 20:00 € 463,77 per MWh 73 ct per kWh


Ondřej Caletka | NCC Sevens | 16 November 2023 - 320th day of 2023





September 11, 2023

	Atmospheric conditions and temperature °C	RealFeel °C	Atmospheric pressure mmHg	Wind speed m/s	Humidity
Night	() +23°	+23°	761	▲ s 3.2	78%
Morning	+20°	+20°	760	∢ sw 2.8	91%
Day	<mark>-</mark> +25°	+25°	760	► w 5.0	73%
Evening	🏠 +22°	+22°	760	► w 2.4	78%





The madness of negative price

- Only 15 out of 7680 hours this year (0.2 %)
- Sign of an **unhealthy** market
- Wholesale cap seems to be at € -500 per MWh
- Yet people get creative

Ondřej Caletka | NCC Sevens | 16 November 2023 - 320th day of 2023





VERBRUIK 27,5 kWh × -34,9 ct



vandaag



photos source: @meileaben@vis.social







No Time For Questions

Ondrej.Caletka@ripe.net https://Ondřej.Caletka.nl

Market price downloader Market price spreadsheet

