

IPv6-only and dual stack in one network

Ondřej Caletka | 28 February 2023 | APNIC 55

Deploying IPv6-mostly access networks



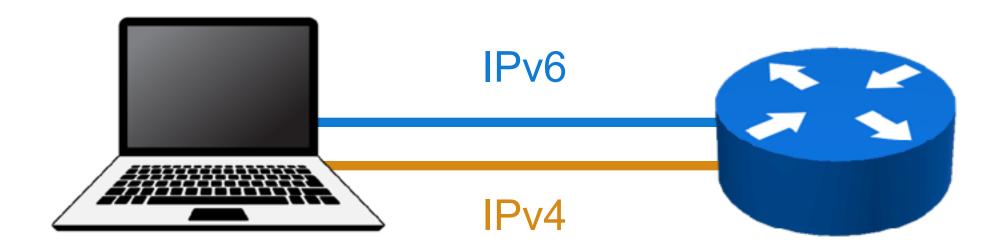
The best transition mechanism

- IPv4-only and IPv6-only resources directly accessible
- IPv6 preferred for dual-stack resources
- Problems with IPv6 masked by Happy Eyeballs algorithm
- But it does not address IPv4 scarcity

Ondřej Caletka | APNIC 55 | 28 February 2023



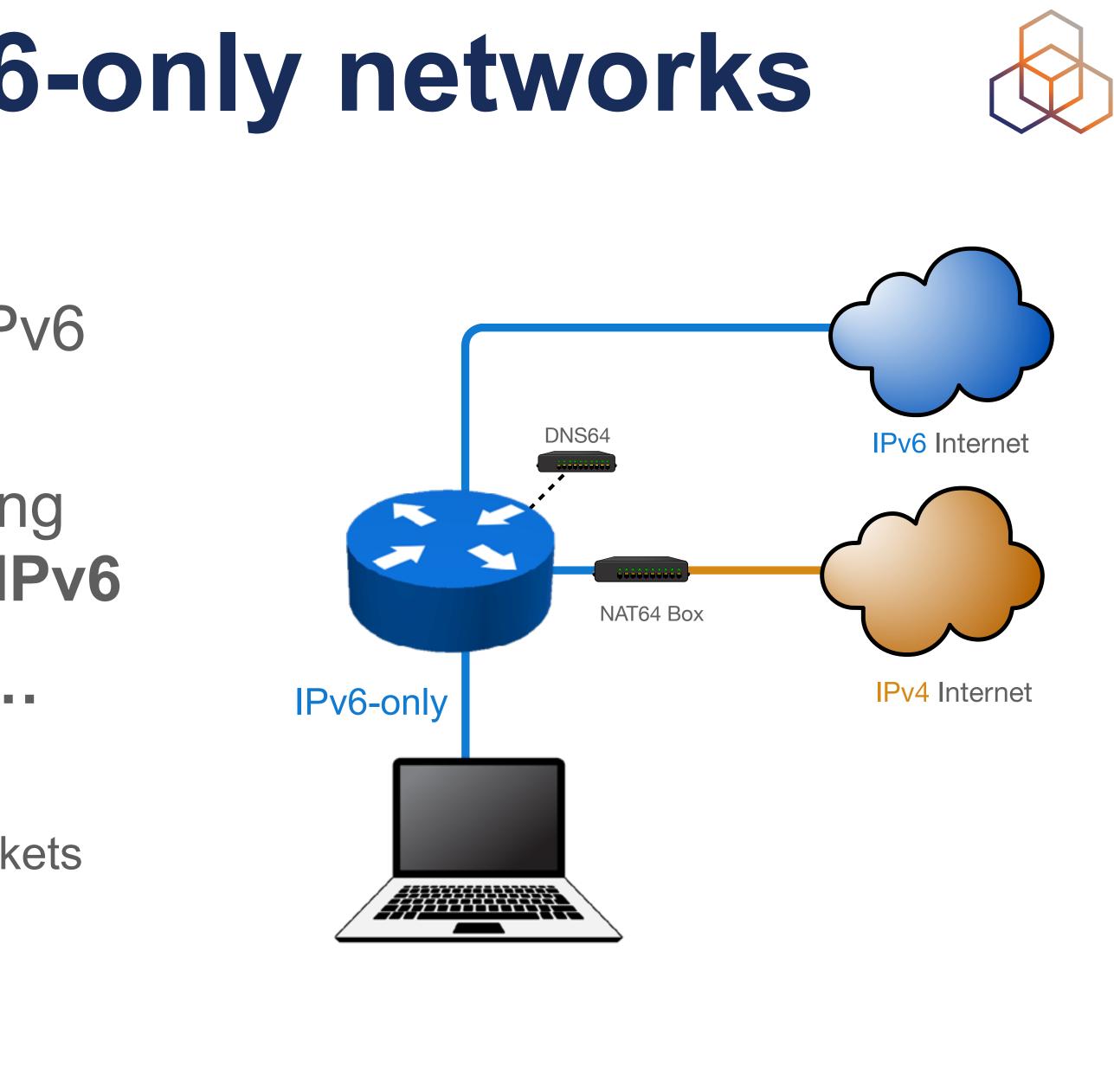
Dual Stack



2

NAT64 allows IPv6-only networks

- IPv6 accessible natively
- IPv4 is translated into part of IPv6 address space
- Together with **DNS64**, everything seems to be accessible over IPv6
- But sometimes you run into...
 - **IPv4** literals
 - Legacy software opening IPv4-only sockets
 - Dual-stack servers with broken IPv6



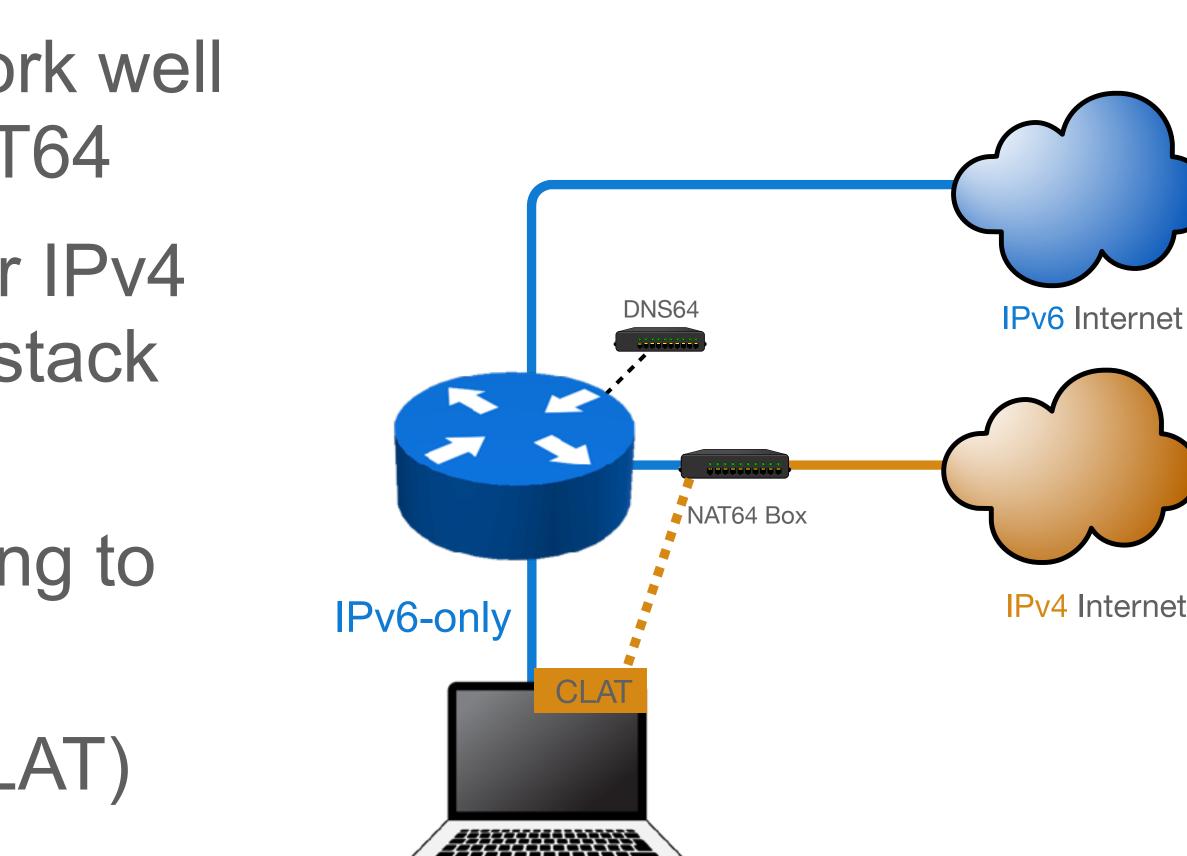




Mobiles are ready

- Apple forces all iOS apps to work well on IPv6-only networks with NAT64
- There is Happy Eyeballs 2.0 for IPv4 literals or broken IPv6 on dual stack servers
- Finally CLAT is used for tethering to a computer
- Android uses just CLAT (464XLAT)
 - so IPv4 is accessible via two translations













Desktops suffer on IPv6-only

- No Happy Eyeballs 2.0 implementation outside Apple
 - and even on Apple, only high-level APIs support it (eg. Safari, not Chrome)
- No CLAT in Windows, Linux or ChromeOS
- Well known small problems:
 - Legacy applications using IPv4-only sockets
 - IPv4 literals do not work
 - Dual-stack servers where IPv6 is broken do not work
 - Legacy Happy Eyeballs doesn't help since there's no IPv4 to fall back to
 - Most corporate VPNs do not work (often *just* a configuration issue)

Ondřej Caletka | APNIC 55 | 28 February 2023

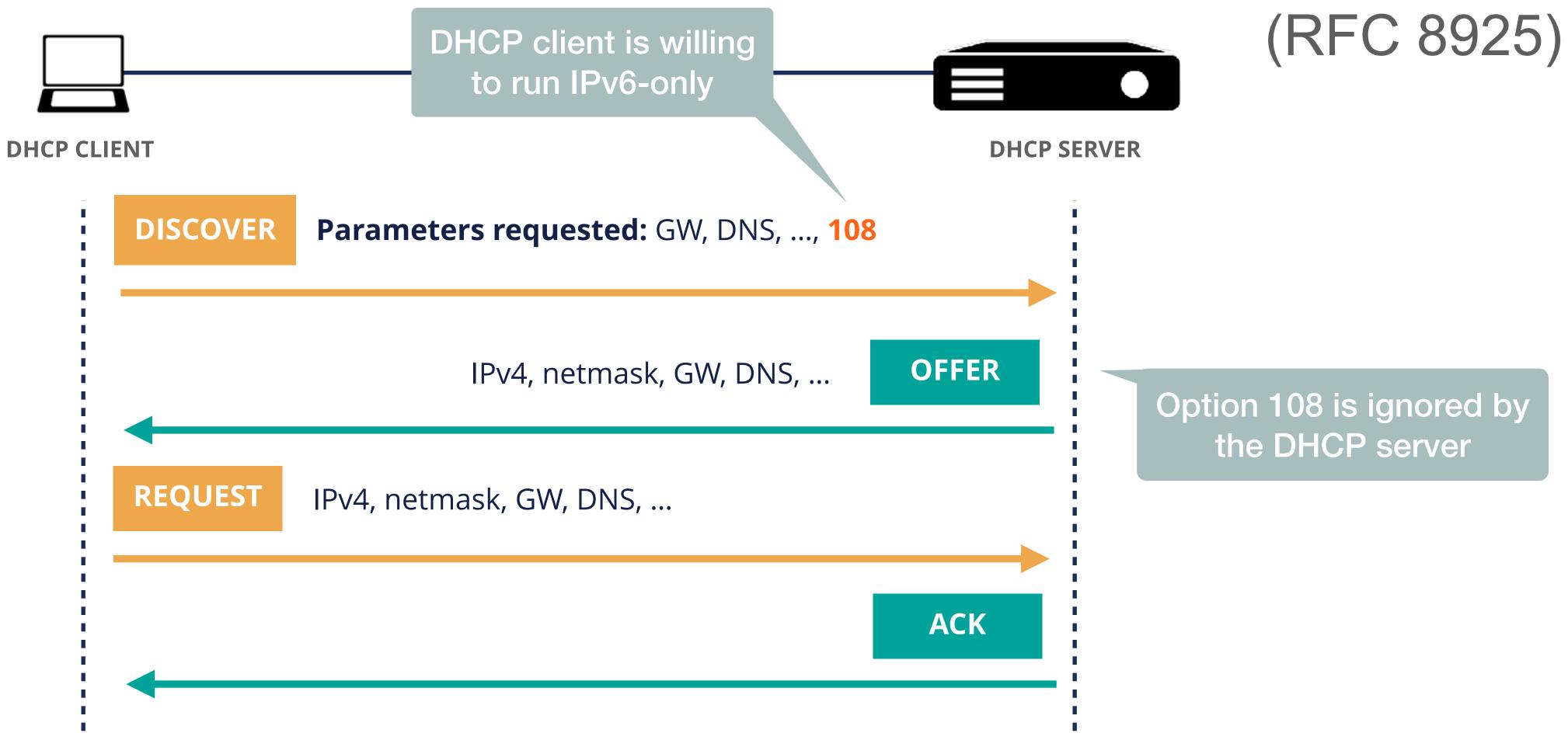


5

Can we do IPv6-only? At least for some devices...



IPv6-only Preferred option of DHCP



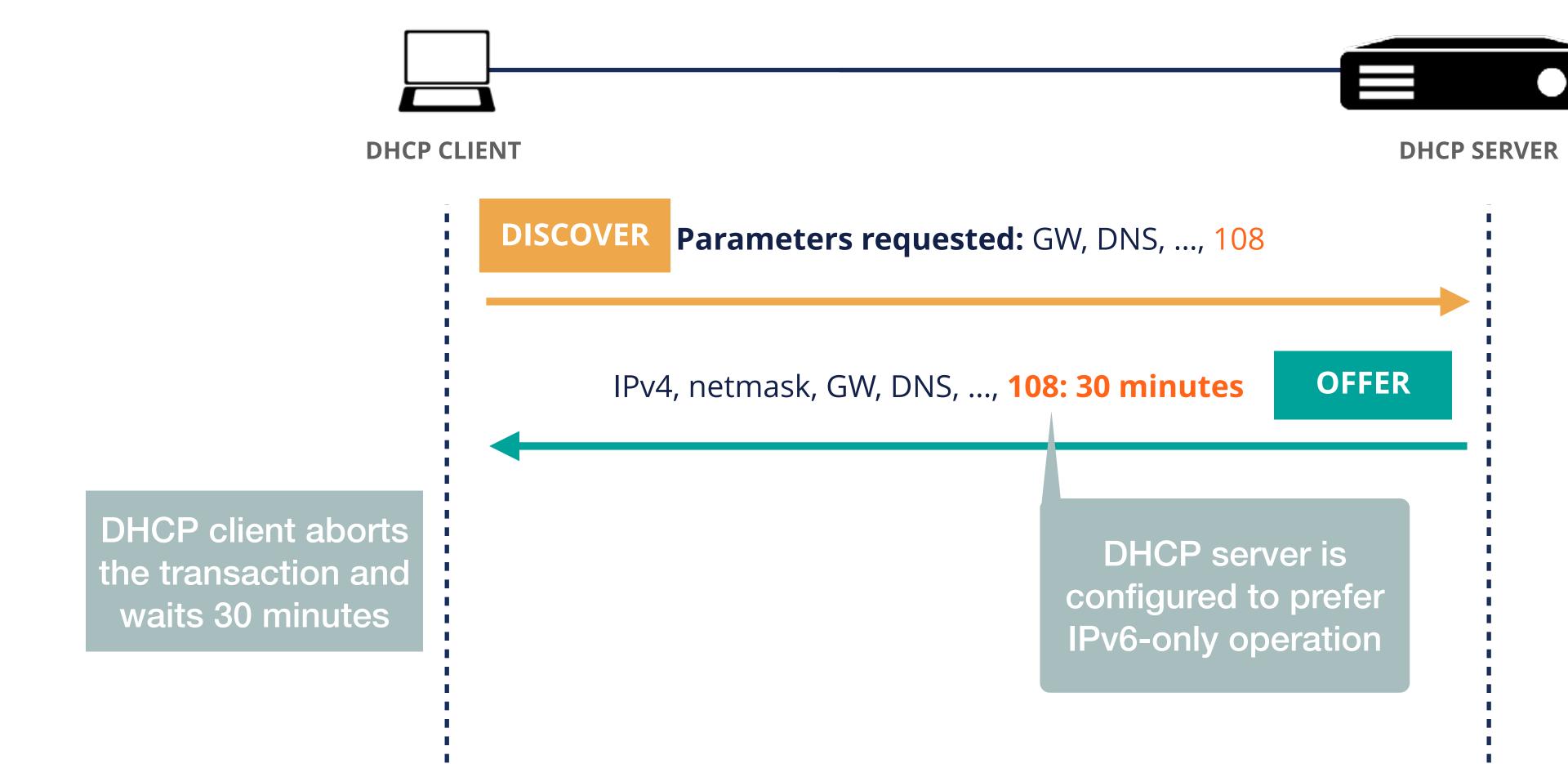








Using DHCP to turn IPv4 off



Ondřej Caletka | APNIC 55 | 28 February 2023



(RFC 8925)



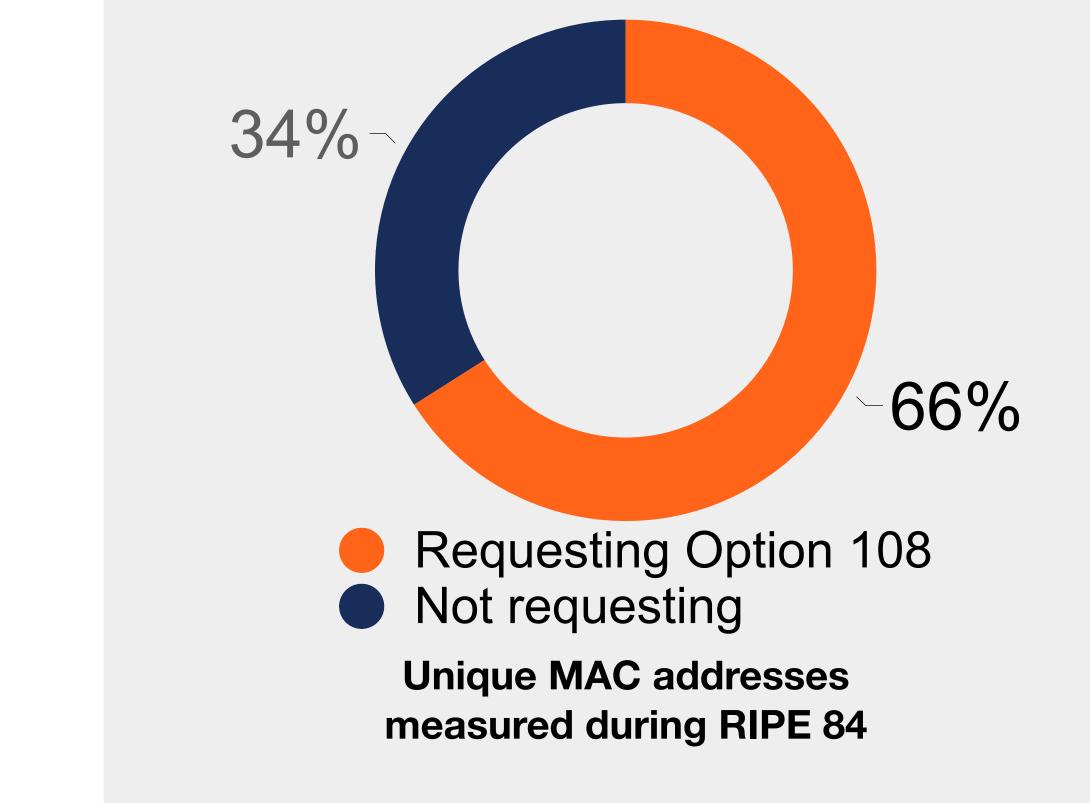


Is DHCP option 108 already deployed?

You bet! Option 108 is requested by recent:



Devices are ready, networks are lagging behind.








But what about macOS?

- It allows you to run any software including those using legacy IP only APIs
- It turned out there is CLAT in macOS too!
 - On macOS 12, it gets activated by DHC Option 108 together with RA Option PREF64
 - Since macOS 13, it gets activated with any special requirements
 - At the same time, pure IPv6-only networks (without NAT64) are not supported anymore



re	
	🔹 \prec ifconfig en0
°v4-	<pre>en0: flags=8963<up,broadcast,smart,running,promisc,simplex,multicast> mtu 1500 options=6463<rxcsum,txcsum,tso4,tso6,channel_i0,partial_csum,zeroinvert_ ether="" f0:18:98:31:36:c6<="" pre=""></rxcsum,txcsum,tso4,tso6,channel_i0,partial_csum,zeroinvert_></up,broadcast,smart,running,promisc,simplex,multicast></pre>
	inet6 fe80::1477:9fe8:a21d:56a6%en0 prefixlen 64 secured scopeid 0x6
	inet6 2a02: :80:c48:6e99:5e6c:e453 prefixlen 64 autoconf secured
	inet6 2a02: :80:392d:6ea9:e5fd:ddd1 prefixlen 64 autoconf tempore
	inet6 fdba:91fa:4142:80:813:d49b:cca9:9b87 prefixlen 64 autoconf secured
	inet 192.0.0.1 netmask 0xfffffff broadcast 192.0.0.1
	inet6 fdba:91fa:4142:80:fa:bf88:9a02:cbb1 prefixlen 64 clat46
	nat64 prefix 64:ff9b:: prefixlen 96
	nd6 options=201 <performnud,dad></performnud,dad>
	media: autoselect
	status: active
	<pre>> ~ ping -c 5 1.1.1.1</pre>
	PING 1.1.1.1 (1.1.1.1): 56 data bytes
P	64 bytes from 1.1.1.1: icmp_seq=0 ttl=56 time=5.045 ms
	64 bytes from 1.1.1.1: icmp_seq=1 ttl=56 time=10.375 ms
	64 bytes from 1.1.1.1: icmp_seq=2 ttl=56 time=11.156 ms
	64 bytes from 1.1.1.1: icmp_seq=3 ttl=56 time=10.977 ms
	64 bytes from 1.1.1.1: icmp_seq=4 ttl=56 time=10.280 ms
	1.1.1.1 ping statistics
nout	5 packets transmitted, 5 packets received, 0.0% packet loss
iout	round-trip min/avg/max/stddev = 5.045/9.567/11.156/2.286 ms
	→ ~





PREF64 RA Option

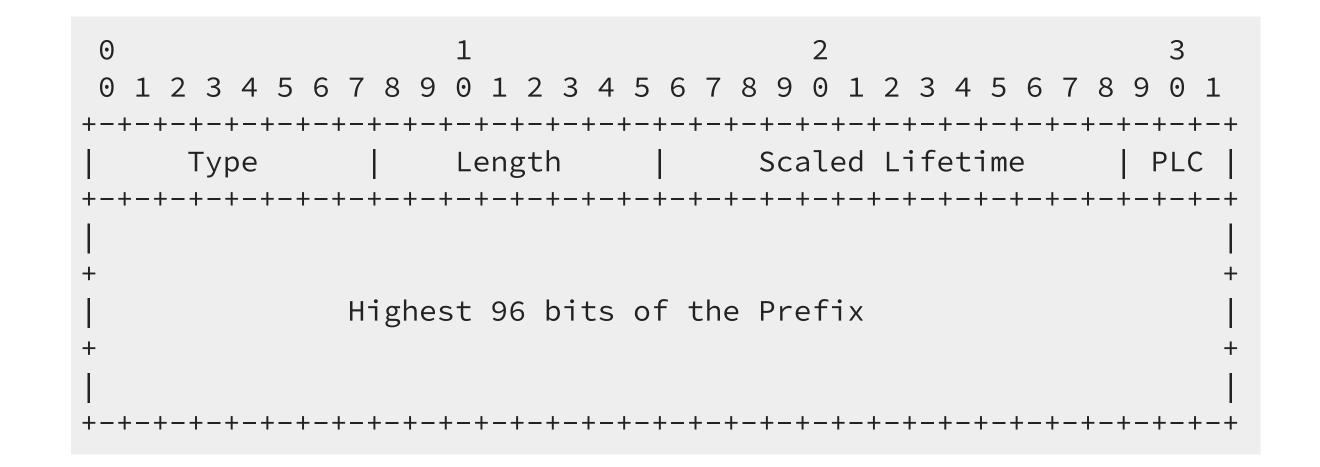
- A Router Advertisement option carrying NAT64 prefix
- (dealing with IPv4 literals)
- Shares fate with other configuration parameters
 - can be trusted a bit more than DNS64
- Supported by recent Android, iOS and macOS

Ondřej Caletka | APNIC 55 | 28 February 2023





Needed for CLAT configuration, local DNS64 or Happy Eyeballs 2.0









Running IPv6-mostly

DHCP option 108 is easy

- Native support in the latest Kea
- Most DHCP servers support defining custom options
 - for instance: dnsmasq -0 108,0:0:1:2c
 - the option value represents duration for which the IPv4 stack should be disabled -

- No special processing on the DHCP server side is required But there have to be free addresses in the IPv4 address pool
 - Otherwise the DHCP server will not respond





PREF64 RA option is harder

No custom RA option support in routers

- We already had this issue with Recursive DNS Server option, now we have it again
- Router vendors should really implement custom options similar to DHCP
- Adoption is slowly increasing:
 - radvd (merged but unreleased)
 - FRR (pull request pending)
 - odhcpd (pull request pending)
 - rad (part of OpenBSD)
 - MikroTik RouterOS v7.8 beta2

Ondřej Caletka | APNIC 55 | 28 February 2023



14

Surprises on macOS

If there are multiple network prefixes, CLAT picks up a single address from a random one, without considering ULA or deprecated prefixes

	<pre>ifconfig en0 flags=8963<up,broadcast,smart,runnin< pre=""></up,broadcast,smart,runnin<></pre>	NG
	options=6463 <rxcsum,txcsum,ts04,7< th=""><th></th></rxcsum,txcsum,ts04,7<>	
	ether f0:18:98:31:36:c6 inet6 fe80::1477:9fe8:a21d:56a6%e	en
and the second second	inet6 2a02: :80:c48:6e99:	:5
	inet6 2a02: :80:392d:6ea9	
	inet6 fdba:91fa:4142:80:813:d49b:	
	<pre>inet 192.0.0.1 netmask 0xfffffff inet6 fdba:91fa:4142:80:fa:bf88:9 nat64 prefix 64:ff9b:: prefixlen</pre>	9a
	nd6 options=201 <performnud,dad> media: autoselect status: active</performnud,dad>	

Ondřej Caletka | APNIC 55 | 28 February 2023





, PROMISC, SIMPLEX, MULTICAST> mtu 1500 506, CHANNEL_IO, PARTIAL_CSUM, ZEROINVERT_CSUM>

0 prefixlen 64 secured scopeid 0x6 e6c:e453 prefixlen 64 autoconf secured e5fd:ddd1 prefixlen 64 autoconf temporary ca9:9b87 prefixlen 64 autoconf secured broadcast 192.0.0.1 02:cbb1 prefixlen 64 clat46



Surprises on macOS

If user sets up a custom IPv4 DNS server address, DNS will not work, despite commands like host working normally

~ scutil --dns | head DNS configuration

resolver #1 search domain[0] : mtg.ripe.net nameserver[0] : 1.1.1.1 flags : Request A records, Request AAAA records : 0x00000002 (Reachable) reach

resolver #2 domain : local ~ host google.com google.com has address 172.217.168.238 google.com has IPv6 address 2a00:1450:400e:811::200e google.com mail is handled by 10 smtp.google.com. ~ ping google.com ping: cannot resolve google.com: Unknown host









Summary

Pros

- Only one network to join
- No waste of IPv4 addresses for every single device
 - Cool if you don't use NAT
- Even for dual-stack clients, the usage of IPv4 is minimal
 - DNS64 will force all IPv6-capable applications to use NAT64 instead of native IPv4

Cons



- Most complex network setup
- IPv4 still has to be deployed
- NAT64 is needed
- Problematic interoperability between dual-stack and IPv6only hosts within the network
 - Setting up a Chromecast from an Android phone is *impossible*



When to consider IPv6-mostly

- You don't use NAT and your DHCP pool is filling up • You do use NAT but are running out of private addresses • There are mostly mobile or Apple devices in your network

- You already have NAT64 in place and want to gradually undeploy IPv4





RIPE 85 Meeting network experience

- Three networks deployed on the venue:
 - Main: **IPv6-mostly**
 - NAT64: IPv6-only
 - Legacy: dual-stack
- 74 % of devices in the main network were running IPv6-only
- Biggest issue: custom DNS servers or disabled IPv6 on a Mac
- Some Apple users rather connected to the legacy network
- Only observed issues with Cisco AnyConnect / OpenConnect VPN
- Networked printer (Lexmark CS510de) printed without issues





Questions

Ondrej.Caletka@ripe.net @ripencc

